ANTI-CORRUPTION ORGANISATION

December 2017 Report



Highlights

- AC hotline received 14 calls this month
- Health Corruption hotline received 9 calls this month

General

AC hotline phone in the month of December 2017 received 14 calls, one corruption complaint and three non-corruption related complaints.

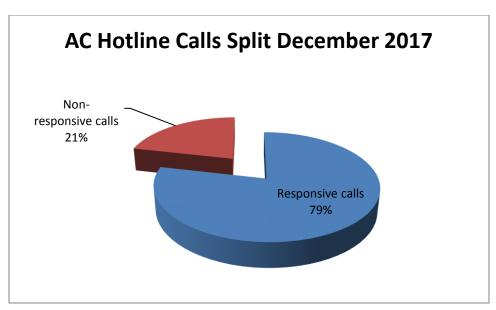
Case follow-up continued this month on the corruption case involving many counts of corruption with about three hundred victims opened in the month of October 2016. The president of the Court of Appeal has demanded that the case file be transferred to him that is, after the letter of the lawyer seizing him and the president of the First Instance Court requesting for the application of Section 634(2) of the criminal procedure code to designate both the legal department in charge of instituting prosecution and the competent trial court to hear and determine the matter.

Media and external relations plans were put in place to further assist in the follow up on the case.

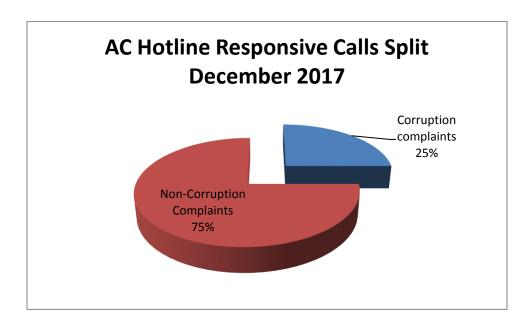
AC Hotline Phone

The AC hotline phone registered 14 calls this month of December 2017 with **one** corruption offence and **three** non-corruption related complaints. The calls have been analyzed and represented on charts as seen below.

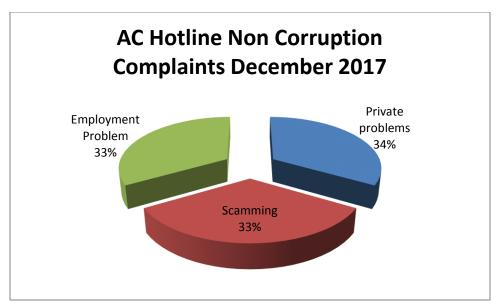
The corruption complaint call received was on bribery and corruption.



Responsive calls this month represented 79% of calls that came in through the AC hotline phone while 21% of calls were non-responsive.

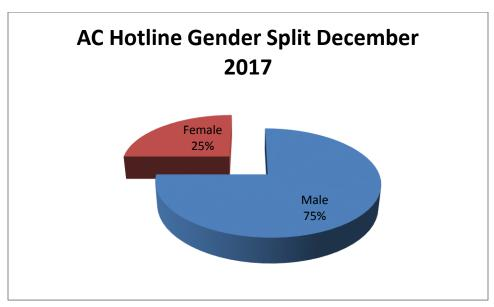


More calls came in from the non-corruption complaints making up 75% of the calls this month. Corruption complaint represented 25% and no calls were received with any complaints.



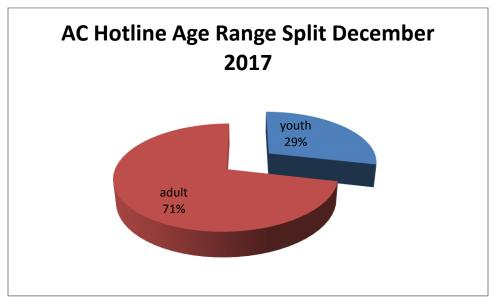
Employment problems and scamming complaints both registered 33% each of non-corruption complaints calls received, while 34% of calls represented private problems.

Gender



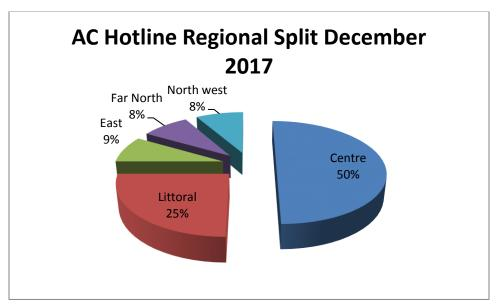
75% of participants in calls were the male gender while the female gender made up 25% of callers.

Age Range of Callers



The adult age range represented 71% of total callers, followed by the youth age range with 29% this December month of 2017. The elderly age range was not represented.

Regional Representation



The Centre region registered the highest number of callers this month of December representing 50%, followed by the Littoral region with 25%, the East region with 9% of calls. The Far North and North West regions both represented 8% each of calls received.

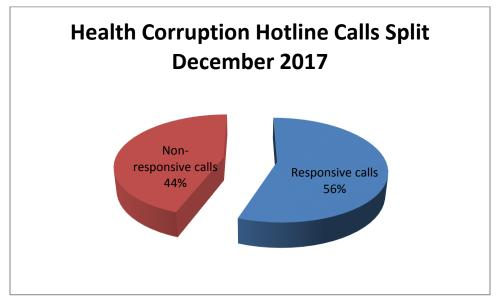
Case Follow -up

Case follow-up continued this month on the corruption case involving many counts of corruption with about three hundred victims opened in the month of October 2016. The president of the Court of Appeal has demanded that the case file be transferred to him that is, after the letter of the lawyer seizing him and the president of the First Instance Court requesting for the application of Section 634(2) of the criminal procedure code to designate both the legal department in charge of instituting prosecution and the competent trial court to hear and determine the matter

Media and external relations plans were put in place to further assist in the follow up on the case.

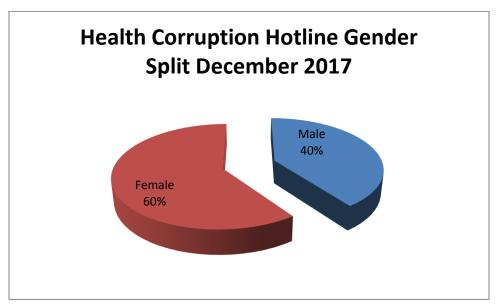
Health Corruption Hotline

The Health Corruption hotline received a total of 9 calls this month of December 2017 registering no corruption complaint. Data from the calls has been analyzed and represented on charts below.



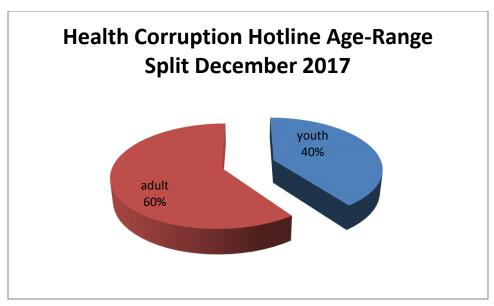
Responsive calls this month of December 2017 represented 56% of the total calls while non-responsive were 44%.

Gender



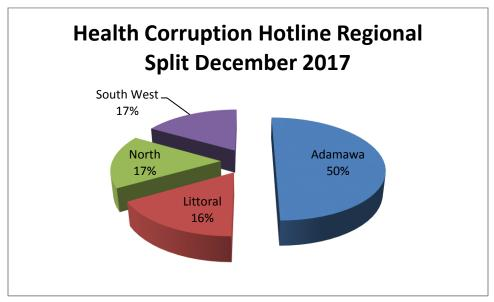
The female gender this month of December 2017 just like the previous month had more callers than the male gender representing 60% of callers, while 40% made up the male gender.

Age Range of Callers



The adult age range represented 60% of callers while the youth age range represented 40% of the calls received in December month 2017

Regional representation



From the four regions represented this month of December 2017, Adamawa region participated highest with most callers, representing 50% of total calls, followed by the South West and North regions with 17% of callers and the Littoral region with 16%.

Finance

AC received funds this month from NEU FOUNDATION

Amount in	Use	Details	Amount in USD
Francs CFA			
15,000	AC Hotline	14 calls received	\$30.0
5,000	HC Hotline	9 calls received	\$10.0
0	Investigations		
V	Legal	case follow-up	
0	Media	0	
643,450	Management	Co-ordination	\$1,287
	Office	0	
663,450	TOTAL		\$1,327
	Expenditure December 2017		

Donor Financial Report December 2016

Amount in FCFA	Donor	Month	Amount in USD
21,522	Balance	Carried over from	\$43.0
		November	
655,000	NEU	Received in	\$1,310
	FOUNDATION	December	
663,450		Used in December	\$1,327
13,072		Carried forward to	\$26.0
		January	